



Investor Conference Presentation 2022/12

www.chander.com.tw







Item	illustrate
Company Name	Chander Electronics corp.
President	Harrison Tu
Established	1997/5/15
Company address	No. 531-1, Zhongzheng Road, Xindian District, New Taipei City (2F)
Capital	NTD 807,659,490
Main business	Distributor of electronic components
number of employees	28

Company history

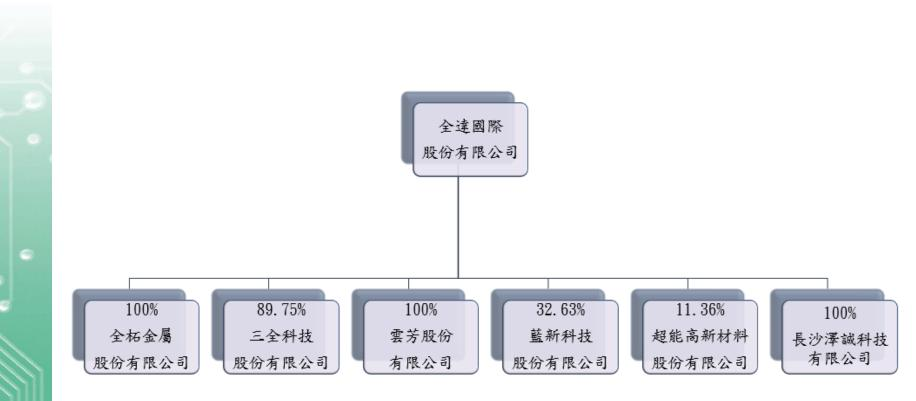


_	Year	month	illustrate	=
	1997	5	Chander Electronics Corp. was established with the capital NTD 5 million. The Company was on 2nd floor of No. 535 Zhongzheng Road, Xindian City, and meanwhile acted as the sales agency of Windbod Electronics.	
	2001	3	Obtained the agency of Microsoft Embedded License	
		6	Applied as a public limited company	
	2004	3	On 25th, listed on the counter	
		11	Selected as one of the top ten outstanding electronic parts agency in 2004	
	2021	7	Investment in Changsha VAH Technology Limited	
	2021	12	Acquire 30% equity of toptrend technologies Corp. Acquire 11.47% equity of Chaoneng High-tech Materials Co., Ltd.	
	2022 2022	4 10	Obtained 62.52% equity of toptrend technologies Corp. Obtained 89.75% equity of toptrend technologies Corp.	3

國際級電子零組件通路商



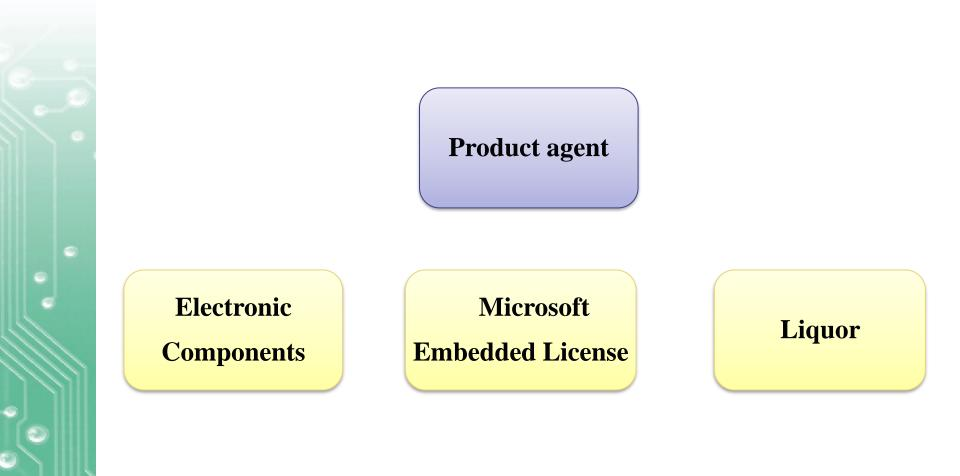
Investment structure



國際級電子零組件通路商



Core business introduction





Financial Report – Recent 2 years

					單位:新台幣-	F元
	2022年9月30日		2021年12月31日		2020年12月31日	
	金額	%	金額	%	金額	%
流動資產	792,680	55	404,738	40	702,506	60
非流動資產	646,958	45	606,842	60	467,995	40
資產總計	1,439,638	100	1,011,580	100	1,170,501	100
流動負債	407,250	28	427,654	42	584,539	50
非流動負債	134,612	10	31,000	3	135	-
負債總計	541,862	38	458,654	45	584,674	50
權益總計	897,776	62	552,926	55	585,827	50

國際級電子零組件通路商



P/L Report – Recent 2 years

					單位:新台幣-	F元
	2022年1-9月	3	2021年		2020年	
	金額	%	金額	%	金額	%
营業收入	842,268	100	363,350	100	1,899,030	100
营業毛利	53,028	6	12,190	3	52,673	3
營業利益(損失)	(11,109)	(1)	(45,236)	(13)	(9,790)	(1)
税前淨利(淨損)	27,106	3	(35,783)	(10)	(24,717)	(2)
本期淨利(淨損)	19,364	2	(35,772)	(10)	(24,717)	(2)
每股盈餘(虧損)	0.08		(0.52)		(0.36)	
(税後)(元)						



Key Financial Ratio – Recent 2 years

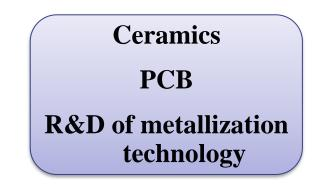
			單位:%
	2022年1-9月	2021年	2020年
負債佔資產比率	37.64	45.33	49.94
流動比率	194.64	94.64	120.18
速動比率	163.12	77.63	101.54
长期资金佔固資比率	1,127.29	1,735.60	1,716.30
資產報酬率	2.03	(2.89)	(1.71)
股東權益報酬率	3.03	(6.28)	(4.12)



Business development planning



We has obtained the exclusive agency right in mainland China for the Si3N4 Ceramics PCB produced by Chaoneng High-tech Materials, and it is expected to start contributing revenue in the second half of 2023.



We stablished a the Si3N4 Ceramics PCB metallization process laboratory with a relatively high technical threshold in the subsidiary Changsha Zecheng after mastering metallization technology, it will contribute to the profit contribution of ceramic substrate Products.



